WP eStore Variations UI Addon

The WP eStore Variations UI addon allows you to replace the standard "Variations" configuration section in the "Add/Edit" products page with a user-friendly configuration form.

Whereas previously you had to enter specially coded strings (eg, "Color|Green:2|Red:5|Black:7.50") to represent your variations, you can now use this addon to to display a simple userf-friendly form where you can enter the variation details.

Usage Instructions

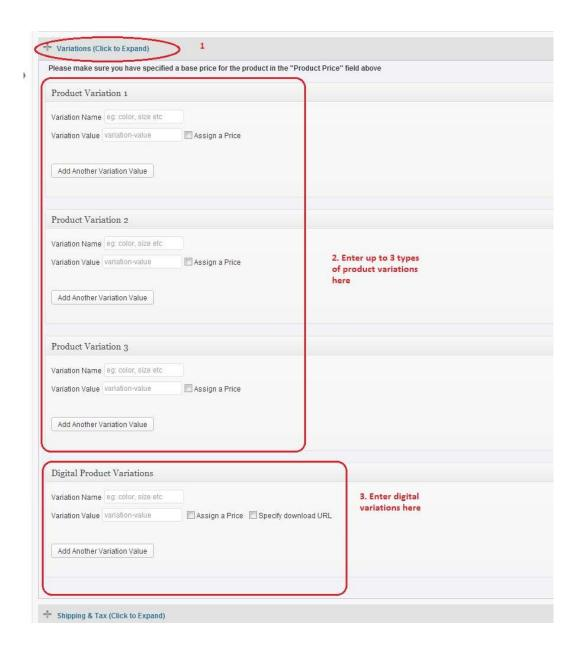
Pre-requisites

In order for the eStore Variations UI addon to work you will need to have the WP eStore plugin installed and activated.

Configuring Variations for a Product

After installing and activating the addon, you can configure the variations for any product by editing an existing product or adding a new product via the "Add/Edit Products" page.

In the Add/Edit Products page, go to the "Variations" section to configure the variation items for your products as shown in the figure below:



To illustrate the user-friendliness of this add-on we have included a couple of before and after examples of some typical variations.

Example 1: Typical Variations

In this example, the user wants to specify variations as follows:

Color: Green (\$2), Red (\$5), Black (\$7.50)

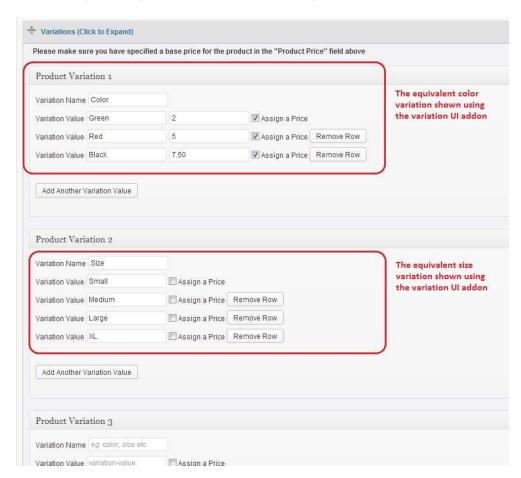
(Where the prices indicated are values which will be added to the base price of the product)

Size: Small, Medium, Large, XL

The original way you would configure the above variations in eStore is shown below:

Product Variation 1	Color Green:2 Red:5 Black:7,50
Product Variation 2	Useful if you want to use variation with your product eg. Small, Medium, Large. <u>Learn How To</u> Size Small Medium Large XL
	Useful when adding additional variation with your product eg. Red, Green. <u>Learn How To</u>
Product Variation 3	

The new way to configure the above variations using the Variations UI addon is shown below:



Example 2: Digital Variations

In this example, the user wants to specify variations for a digital product as follows:

Name of the variation group: License

Variation Names: Single, Business (\$10) and Professional (\$15)

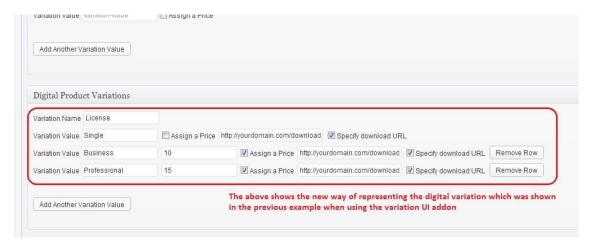
Downloadable Files: downloads/single-license.zip (Single Option), downloads/business-license.zip (Business

Option), downloads/pro-license.zip (Professional Option)

The original way you would configure the above variations in eStore is shown below:



The new way to configure the above variations using the Variations UI addon is shown below:



Inventory Control for Variations

If you wish to manage inventory for your variants, utilize the "Inventory Configuration" section to specify stock levels for each variant combination. Refer to the screenshot below for illustration.

